ENERGY STAR® Portfolio Manager®: What's New?



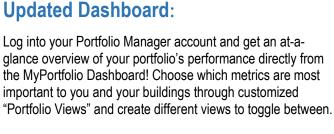


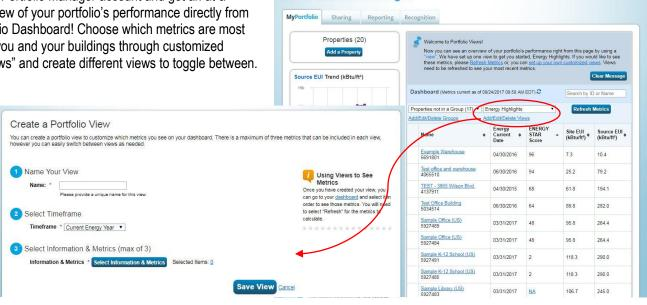
September 2017

Account Settings | Notifications | Contacts | Help | Sign Out

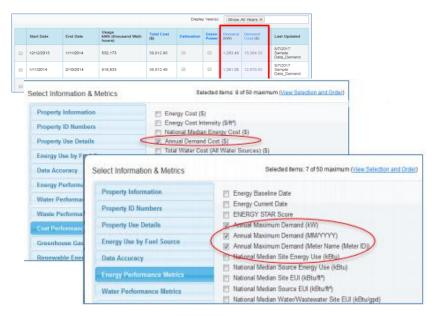
EPA's ENERGY STAR Portfolio Manager is a no-cost tool that empowers users to track energy, water, waste, and recycling across an entire portfolio of buildings. Portfolio Manager hosts time-saving tools and calculators that provide key performance indicators for energy, water, greenhouse gas emissions, cost, and waste over time. Portfolio Manager also provides the 1—100 ENERGY STAR score for eligible building types. EPA regularly adds new features and capabilities to Portfolio Manager in response to user demand.

Here's an overview of the most recent upgrades to Portfolio Manager:





PortfolioManager®



Track Electric Demand:

Track your monthly electric demand in Portfolio Manager! Many utilities establish billing rates based on a property's period of highest demand relative to their own peak generation demand. So, by tracking and understanding your building's demand, you can take advantage of this timing to lower your energy costs.

How does it work? Input 12 months of electric demand data and Portfolio Manager will calculate "Annual Demand Cost" and "Annual Maximum Demand" for your property.

ENERGY STAR® Portfolio Manager®: What's New?





September 2017

Well Water Meter Type:

Energy Projects
 Download information about energy pro
 Design Data
 Numerical design data entered for each

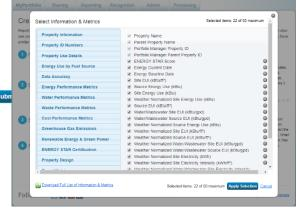
If your property uses well water, now you can track that usage through a separate meter type in Portfolio Manager. Created by combining the previously existing "Alternative Water Generated Onsite" and "Other Water Sources" meter types, the new Well Water meter type allows more accurate reporting of on-site water use.



Create a Custom Download Whether you have entered one year or ten year's worth of data, you can export your raw data to Excel to see it in one consolidated place. Take a look at an example download operate feet for what included. Use the form below to choose exactly what data you need to download. Select Properties to Include Properties: Select Nombour of Discontification: Select Properties to Include Properties: Select Nombour of Discontification: What type of data do you want to Include? Base report your your your to continue a large and offices a your your your to work you would not not be a lot of data, you may have to continue a lot of data of data when the make was in use. Meter Entries. Meter Entries.

Custom Report Downloads:

New custom reports give you the flexibility to specify exactly which metrics and portfolio data you want to download. Whether you have a large or small portfolio, by selecting the metrics that are most important to you, as well as the order they appear, you can now generate more user-friendly and meaningful reports.



Mass Sharing for Web Services:

Share your entire portfolio with a utility or energy service company to receive your data automatically. Previously, Portfolio Manager only allowed you to share individual properties with web services providers, but now with mass sharing capabilities, you have access to a much more efficient way to exchange property data!

